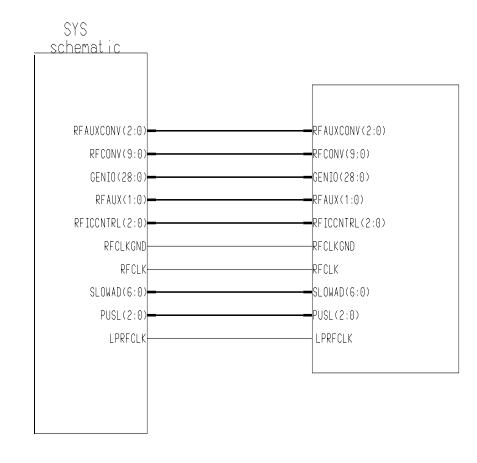
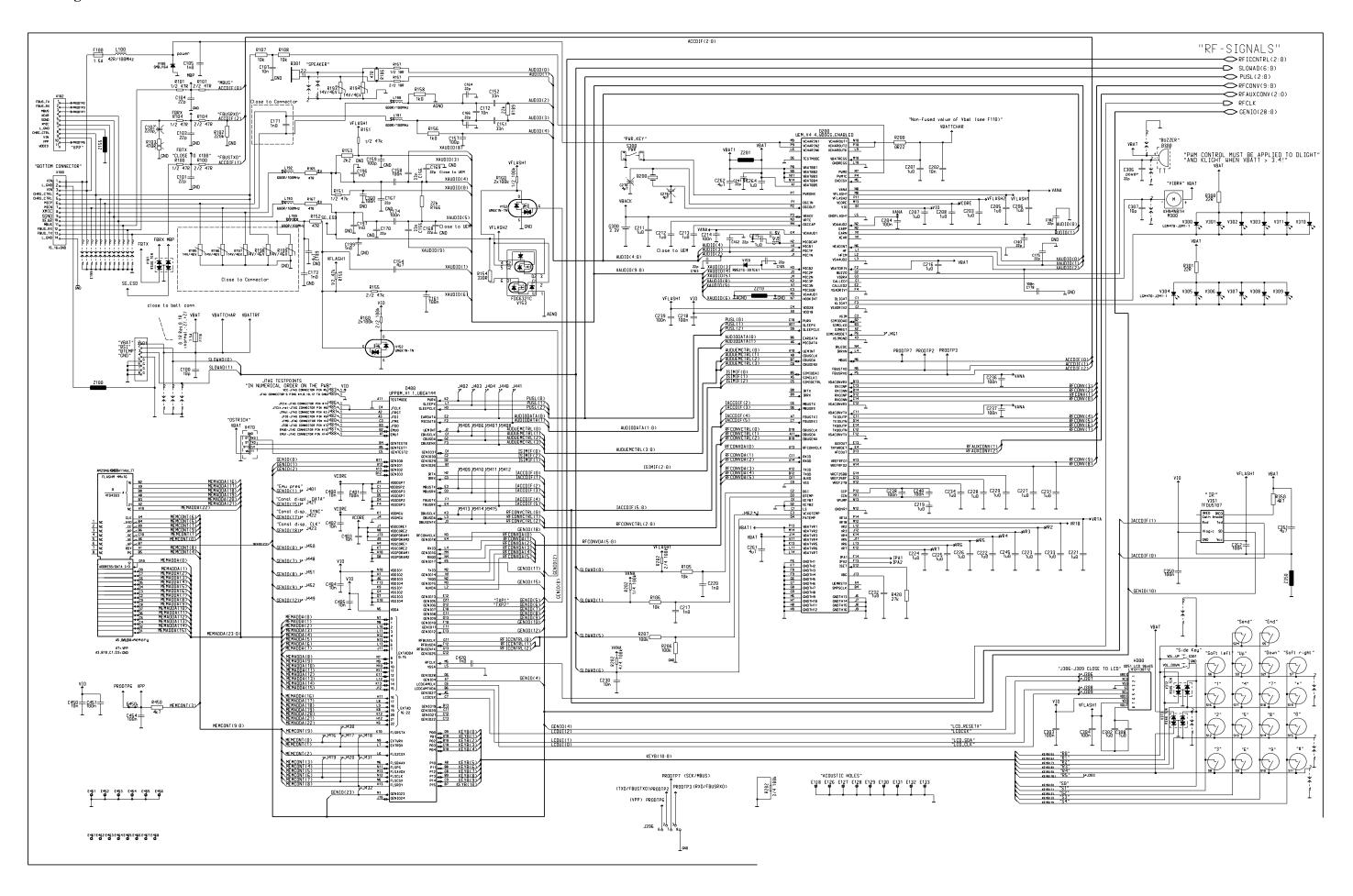
Schematics / Layouts

NPM-2NX

## **RF-BB Connection Block Diagram**




## **Circuit Diagram of Baseband**



Schematics / Layouts

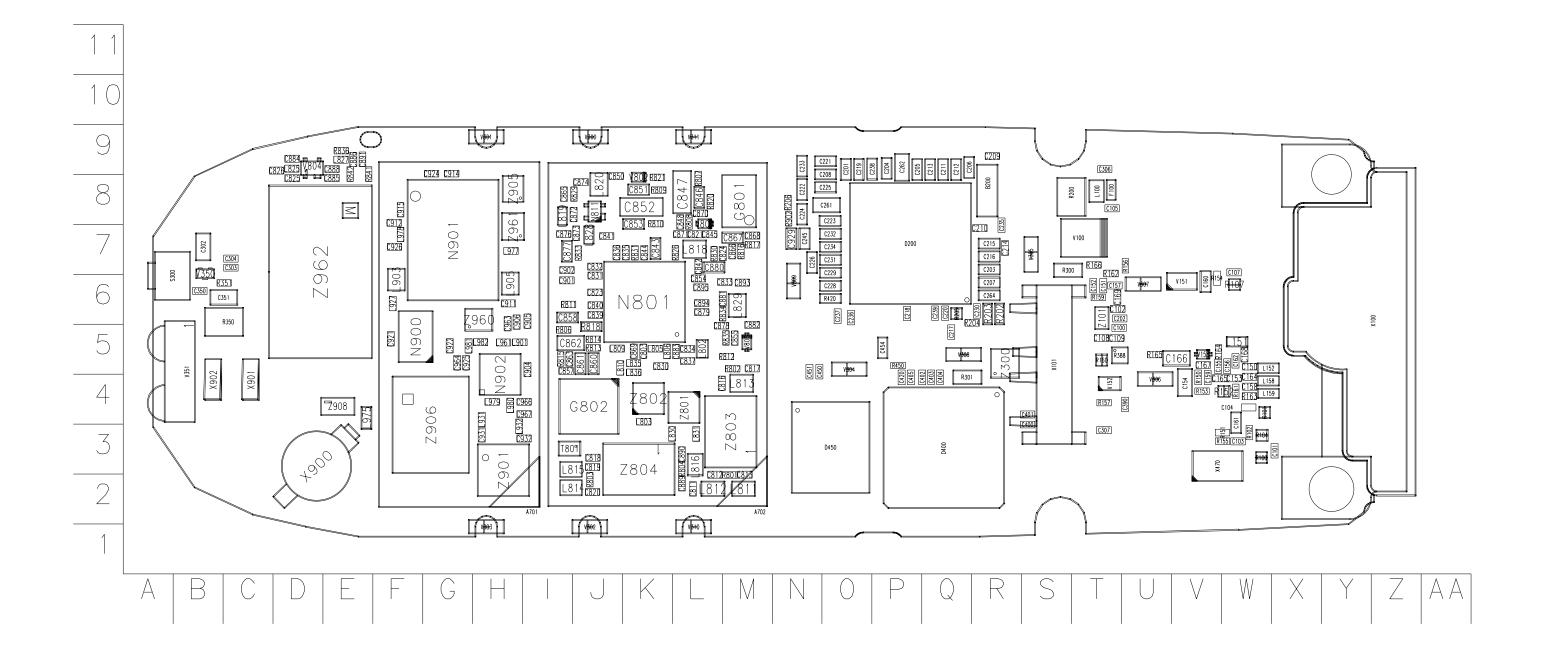
**⊳**LPRFCLK



Schematics / Layouts

NOKIA CCS Technical Documentation

## DUPLEX FILTER C700 C701 C702 47p 10p 100n х901 🔓 C857 C858 5p6 680p "GPS antenna spring clips" X601 R602 C915 C916 10p 100n x600 --> PATEMP TXPWRDE VFLASH1 E4\_\_\_\_ IFGSMout N VSS\_DIGI VCC\_REF F3 ✓VREFRF01 E2 IFGSM inP RBIAS B8 27k F2 IFGSMinN C723 2p7 RxIP 🗇 B4 R×QN <□ RESOrxN C5 R×IN ── B3 R×QP 🗇 T×IN 🗀 T×QP 🗩 TxQND─ UHFPLLin C900 1n0 J9 RFBUScl k RFCLK TXdrv\_gnd RFBUSDA ✓ RFBUSEN1X C RFBUSCLK ✓ PURX J820 • 1 ✓ TXP1 bottom side ✓ TXP2 "at layer 5 3 and 8 are grounds 4.6.7 are open ' "edge coupled striplines"



Schematics / Layouts

NPM-2NX

